



OKLAHOMA HORSE RACING COMMISSION AUDIT REPORT OF GAMING OPERATIONS WILL ROGERS DOWNS AND REMINGTON PARK

Contract Audit

March 2019



State Auditor & Inspector

OKLAHOMA HORSE RACING COMMISSION AUDIT REPORT OF GAMING OPERATIONS WILL ROGERS DOWNS AND REMINGTON PARK MARCH 2019

This publication, issued by the Oklahoma State Auditor and Inspector's Office as authorized by 74 O.S. § 212, has not been printed, but is available on the agency's website (www.sai.ok.gov) and in the Oklahoma Department of Libraries Publications Clearinghouse Digital Collection (http://digitalprairie.ok.gov/cdm/search/collection/audits/) pursuant to 65 O.S. § 3-114.



Cindy Byrd, CPA | State Auditor & Inspector 2300 N. Lincoln Blvd., Room 123, Oklahoma City, OK 73105 | 405.521.3495 | www.sai.ok.gov

April 15, 2019

TO THE MEMBERS OF THE OKLAHOMA HORSE RACING COMMISSION

Transmitted herewith is the Audit Report of Gaming Operations for Will Rogers Downs and Remington Park for the month of March 2019. The report is the result of our monitoring and data accumulation in accordance with the State Auditor and Inspector's contract with the Oklahoma Horse Racing Commission (OHRC) and Title 3A of the Oklahoma Statutes for Gaming.

The goal of the State Auditor and Inspector is to promote accountability and fiscal integrity in state and local government. Maintaining our independence as we provide this service to the taxpayers of Oklahoma is of utmost importance.

We wish to take this opportunity to express our appreciation for the assistance and cooperation extended to our Office during our engagement.

Sincerely,

ndi Byrd

CINDY BYRD, CPA OKLAHOMA STATE AUDITOR & INSPECTOR



TABLE OF CONTENTS

PAGE

STATE AUDITOR AND INSPECTOR LETTER	4
TOTAL GAMING REVENUE	5
COMPARISON OF PRIOR MONTH AND PRIOR YEAR	6
YEAR TO DATE GAMING TOTALS	7
WILL ROGERS DOWNS REVENUE	8
REMINGTON PARK REVENUE	9
PRIOR TWELVE MONTH GRAPH	10



TO THE MEMBERS OF THE OKLAHOMA HORSE RACING COMMISSION

We performed an audit in accordance with the OHRC Gaming Contract and Title 3A of the Oklahoma Statutes for Gaming. The information presented in this report is derived from gaming data obtained from the gaming vendors and licensees located at Will Rogers Downs and Remington Park for the month of March 2019.

Because our procedures do not constitute an audit conducted in accordance with generally accepted auditing standards, we do not express such an opinion on the information. This report relates only to this information and does not extend to any financial statements of the racetracks or racinos.

In planning and performing these procedures, we considered the internal control structure of the gaming departments; however, our procedures were substantially less in scope than the procedures we would have applied if we had been engaged to express an opinion on the internal controls. Accordingly, we do not express an opinion on their internal control structure.

Sincerely,

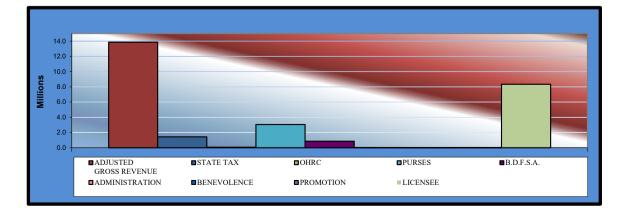
CINDY BYRD, CPA OKLAHOMA STATE AUDITOR & INSPECTOR

April 15, 2019



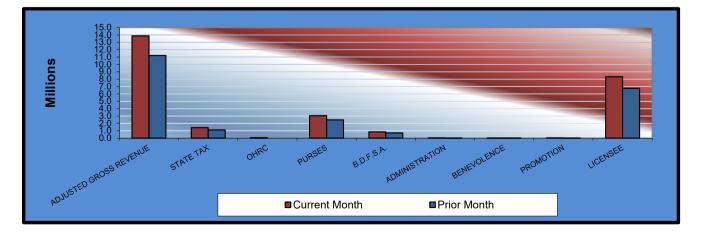
Gaming at Oklahoma Horse Racing Tracks Will Rogers Downs and Remington Park Total Gaming Revenue March 2019

Gaming Days This Month	<u>TOTAL</u> 62	WILL ROGERS <u>DOWNS</u> 31	REMINGTON <u>PARK</u> 31	
	02	01	01	
Adjusted Gross Revenue	<u>\$13,865,417.37</u>	<u>\$2,108,159.25</u>	<u>\$11,757,258.12</u>	
State Tax				
General Revenue Fund	172,665.91	25,297.91	147,368.00	
Education Reform	1,266,216.68	185,518.01	1,080,698.67	
Oklahoma Horse Racing Commission	69,327.09	10,540.80	58,786.29	
Purse Fund				
<u>Purses</u>				
Thoroughbred	1,582,361.09	226,969.68	1,355,391.41	
Quarterhorse	1,317,466.78	207,794.71	1,109,672.07	
Paint & Appaloosa	158,627.46	23,088.32	135,539.14	
Breeding Development Fund				
Special Account				
Thoroughbred	377,171.30	27,392.87	349,778.43	
Quarterhorse	446,112.45	21,131.66	424,980.79	
Paint & Appaloosa	37,325.78	2,347.94	34,977.84	
Administration	00 007 77	0,000,05	47 400 00	
Thoroughbred	20,097.77	2,608.85	17,488.92	
Quarterhorse	18,088.00	2,347.97	15,740.03	
Paint & Appaloosa	2,009.77	260.88	1,748.89	
Benevolence Thoroughbred	10,048.88	1,304.42	8,744.46	
Quarterhorse	9,043.99	1,173.98	7,870.01	
Paint & Appaloosa	1,004.89	130.44	874.45	
Promotions	1,004.03	130.44	074.43	
Thoroughbred	20,097.77	2,608.85	17,488.92	
Quarterhorse	18,088.00	2,347.97	15,740.03	
Paint & Appaloosa	2,009.77	260.88	1,748.89	
Licensee	\$8,337,653.99	\$1,365,033.11	\$6,972,620.88	



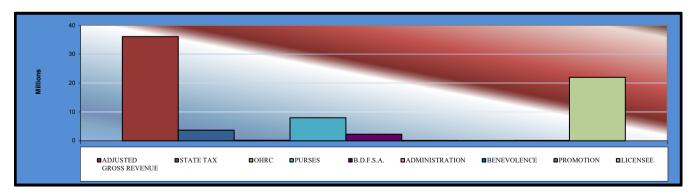
Gaming at Oklahoma Horse Racing Tracks Will Rogers Downs and Remington Park Comparison of Prior Month and Prior Year March 2019

Gaming Days	<u>TOTAL</u> 62	PRIOR <u>MONTH</u> 56	% <u>CHANGE</u> 10.71%	March <u>2018</u> 62	% <u>CHANGE</u> 0.00%
Adjusted Gross Revenue	\$13,865,417.37	\$11,210,844.64	23.68%	\$13,627,001.56	1.75%
State Tax General Revenue Fund Education Reform	172,665.91 1,266,216.68	134,530.15 986,554.33	28.35% 28.35%	163,944.45 1,202,259.31	5.32% 5.32%
Oklahoma Horse Racing Commission	69,327.09	56,054.22	23.68%	68,135.00	1.75%
Purse Fund					
Purses					
Thoroughbred	1,582,361.09	1,281,772.01	23.45%	1,554,796.55	1.77%
Quarterhorse	1,317,466.78	1,063,938.63	23.83%	1,295,008.37	1.73%
Paint & Appaloosa	158,627.46	128,436.15	23.51%	164,432.28	-3.53%
Breeding Development Fund					
Special Account	077 474 00	040 447 00	04.040/		1.000/
Thoroughbred	377,171.30	310,147.62	21.61%	369,903.22	1.96%
Quarterhorse	446,112.45	368,789.04	20.97%	437,221.42	2.03%
Paint & Appaloosa	37,325.78	30,755.81	21.36%	28,037.69	33.13%
Administration	00 007 77	40.007.00	00.000/	40 740 50	4.040/
Thoroughbred	20,097.77	16,327.39	23.09%	19,740.52	1.81%
Quarterhorse	18,088.00	14,694.64	23.09%	17,766.45	1.81%
Paint & Appaloosa	2,009.77	1,632.73	23.09%	1,974.05	1.81%
<u>Benevolence</u> Thoroughbred	10,048.88	8,163.69	23.09%	9,870.26	1.81%
Quarterhorse	9.043.99	7.347.32	23.09%	9,870.26 8.883.28	1.81%
Paint & Appaloosa	1,004.89	816.37	23.09%	987.03	1.81%
Promotions	1,004.09	010.37	23.09%	907.03	1.0170
Thoroughbred	20.097.77	16,327.39	23.09%	19,740.52	1.81%
Quarterhorse	18,088.00	14,694.64	23.09%	17,766.45	1.81%
Paint & Appaloosa	2,009.77	1,632.73	23.09%	1,974.05	1.81%
	2,003.11	1,002.70	20.0070	1,974.00	1.0170
Licensee	\$8,337,653.99	\$6,768,229.78	23.19%	\$8,244,560.66	1.13%



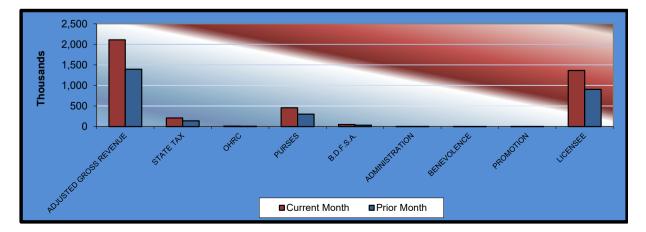
Gaming at Oklahoma Horse Racing Tracks Will Rogers Downs and Remington Park Year to Date Gaming Totals Comparison March 2019

	WILL ROGERS	REMINGTON	2019	2018	%
	DOWNS	PARK	TOTAL	TOTAL	CHANGE
Gaming Days This Year	90	90	180	180	0.00%
Adjusted Gross Revenue	<u>\$5,061,506.99</u>	<u>\$31,046,817.09</u>	<u>\$36,108,324.08</u>	<u>\$35,324,332.67</u>	2.22%
State Tax					
General Revenue Fund	60,738.10	378,842.71	439,580.81	424,312.44	3.60%
Education Reform	445,412.63	2,778,179.86	3,223,592.49	3,111,624.46	3.60%
	-,	, , ,	-, -,	-, ,	
Oklahoma Horse Racing Commission	25,307.54	155,234.08	180,541.62	176,621.65	2.22%
Purse Fund					
Purses					
Thoroughbred	544.934.48	3,579,115.88	4,124,050.36	4,032,202.33	2.28%
Quarterhorse	498.896.97	2,930,256.82	3,429,153.79	3,355,965.84	2.18%
Paint & Appaloosa	55,433.01	357,911.59	413,344.60	426,560.17	-3.10%
Breeding Development Fund	,	,.	-,	-,	
Special Account					
Thoroughbred	65,767.92	923,642.81	989,410.73	962,857.20	2.76%
Quarterhorse	50,735.27	1,122,226.01	1,172,961.28	1,139,587.75	2.93%
Paint & Appaloosa	5,637.21	92,364.28	98,001.49	72,945.77	34.35%
Administration					
Thoroughbred	6,263.62	46,182.14	52,445.76	51,231.38	2.37%
Quarterhorse	5,637.26	41,563.93	47,201.19	46,108.23	2.37%
Paint & Appaloosa	626.36	4,618.21	5,244.57	5,123.13	2.37%
Benevolence					
Thoroughbred	3,131.81	23,091.07	26,222.88	25,615.69	2.37%
Quarterhorse	2,818.62	20,781.96	23,600.58	23,054.17	2.37%
Paint & Appaloosa	313.18	2,309.11	2,622.29	2,561.58	2.37%
Promotions					
Thoroughbred	6,263.62	46,182.14	52,445.76	51,231.37	2.37%
Quarterhorse	5,637.26	41,563.93	47,201.19	46,108.23	2.37%
Paint & Appaloosa	626.36	4,618.21	5,244.57	5,123.13	2.37%
Licensee	\$3,277,325.77	\$18,702,552.48	\$21,979,878.25	\$21,365,498.15	2.88%



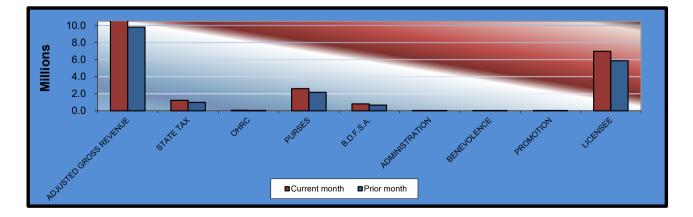
Gaming at Oklahoma Horse Racing Tracks Will Rogers Downs and Remington Park Will Rogers Downs Revenue March 2019

<u>Will Rogers Downs</u> Gaming Days	CURRENT MONTH 31	PRIOR MONTH 28	% <u>CHANGE</u> 10.71%	March <u>2018</u> 31	% <u>CHANGE</u> 0.00%
Adjusted Gross Revenue	\$2,108,159.25	\$1,395,002.29	51.12%	\$2,118,617.42	-0.49%
State Tax					
General Revenue Fund	25,297.91	16,740.04	51.12%	25,423.40	-0.49%
Education Reform	185,518.01	122,760.20	51.12%	186,438.32	-0.49%
Oklahoma Horse Racing					
Commission	10,540.80	6,975.01	51.12%	10,593.04	-0.49%
Purse Fund					
Purses					
Thoroughbred	226,969.68	150,189.43	51.12%	228,095.65	-0.49%
Quarterhorse	207,794.71	137,501.02	51.12%	208,825.50	-0.49%
Paint & Appaloosa	23,088.32	15,277.89	51.12%	23,202.83	-0.49%
Breeding Development Fund	20,000.02	10,211.00	0111270	20,202.00	0.1070
Special Account					
Thoroughbred	27,392.87	18,126.31	51.12%	27,528.79	-0.49%
Quarterhorse	21.131.66	13.983.15	51.12%	21.236.49	-0.49%
Paint & Appaloosa	2,347.94	1,553.68	51.12%	2,359.61	-0.49%
Administration	,	,		,	
Thoroughbred	2,608.85	1,726.32	51.12%	2,621.80	-0.49%
Quarterhorse	2,347.97	1,553.68	51.12%	2,359.60	-0.49%
Paint & Appaloosa	260.88	172.63	51.12%	262.18	-0.50%
Benevolence					
Thoroughbred	1,304.42	863.16	51.12%	1,310.90	-0.49%
Quarterhorse	1,173.98	776.84	51.12%	1,179.86	-0.50%
Paint & Appaloosa	130.44	86.32	51.11%	131.09	-0.50%
Promotions					
Thoroughbred	2,608.85	1,726.32	51.12%	2,621.80	-0.49%
Quarterhorse	2,347.97	1,553.68	51.12%	2,359.60	-0.49%
Paint & Appaloosa	260.88	172.63	51.12%	262.18	-0.50%
Licensee	\$1,365,033.11	\$903,263.98	51.12%	\$1,371,804.78	-0.49%

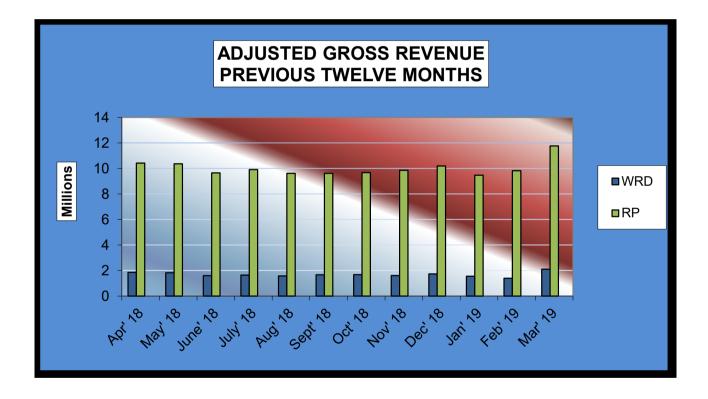


Gaming at Oklahoma Horse Racing Tracks Will Rogers Downs and Remington Park Remington Park Revenue March 2019

<u>Remington Park</u> Gaming Days	CURRENT MONTH 31	PRIOR <u>MONTH</u> 28	% <u>CHANGE</u> 10.71%	March <u>2018</u> 31	% <u>CHANGE</u> 0.00%
Adjusted Gross Revenue	\$11,757,258.12	\$9,815,842.35	19.78%	\$11,508,384.14	2.16%
State Tax					
General Revenue Fund	147,368.00	117,790.11	25.11%	138,521.05	6.39%
Education Reform	1,080,698.67	863,794.13	25.11%	1,015,820.99	6.39%
Oklahoma Horse Racing					
Commission	58,786.29	49,079.21	19.78%	57,541.96	2.16%
Purse Fund					
Purses					
Thoroughbred	1,355,391.41	1,131,582.58	19.78%	1,326,700.90	2.16%
Quarterhorse	1,109,672.07	926,437.61	19.78%	1,086,182.87	2.16%
Paint & Appaloosa	135,539.14	113,158.26	19.78%	141,229.45	-4.03%
Breeding Development Fund	,			,==00	
Special Account					
Thoroughbred	349,778.43	292,021.31	19.78%	342,374.43	2.16%
Quarterhorse	424,980.79	354,805.89	19.78%	415,984.93	2.16%
Paint & Appaloosa	34,977.84	29,202.13	19.78%	25,678.08	36.22%
Administration	,			,	
Thoroughbred	17,488.92	14,601.07	19.78%	17,118.72	2.16%
Quarterhorse	15,740.03	13,140.96	19.78%	15,406.85	2.16%
Paint & Appaloosa	1,748.89	1,460.10	19.78%	1,711.87	2.16%
Benevolence					
Thoroughbred	8,744.46	7,300.53	19.78%	8,559.36	2.16%
Quarterhorse	7,870.01	6,570.48	19.78%	7,703.42	2.16%
Paint & Appaloosa	874.45	730.05	19.78%	855.94	2.16%
Promotions					
Thoroughbred	17,488.92	14,601.07	19.78%	17,118.72	2.16%
Quarterhorse	15,740.03	13,140.96	19.78%	15,406.85	2.16%
Paint & Appaloosa	1,748.89	1,460.10	19.78%	1,711.87	2.16%
Licensee	\$6,972,620.88	\$5,864,965.80	18.89%	\$6,872,755.88	1.45%



Gaming at Oklahoma Horse Racing Tracks Will Rogers Downs and Remington Park Prior Twelve Month Graph March 2019







Cindy Byrd, CPA | State Auditor & Inspector 2300 N. Lincoln Blvd., Room 123, Oklahoma City, OK 73105 | 405.521.3495 | www.sai.ok.gov